

Hose Reels

A Complete Family of High Quality Reels



What Makes a Good Hose Reel?

Durability, performance and value built into every one of our new hose reels.

A robust frame, hose length and size are important, but the spring, latch and swivel are really the core of a hose reel. Our new spring design makes it easy to pull down—especially those last 10 feet, and a spring latch that retracts the hose so you don't have to fight to get it to operate. Plus, a durable full-flow swivel to maximize material flow with minimal pressure drop. See for yourself why Graco hose reels out-perform the competition.



Single or Dual Pedestal Options

Heavy-duty, high-strength steel construction with rolled edges and ribbed stress points for more strength than ever before

Improved High-Demand Spring

Long-life spring extends and retracts with constant force to reduce user fatigue

Full-Flow Swivel

Maximize material flow with minimal pressure drop

Spring Adjustment

Increase or decrease spring tension while reel is pressurized with fluid (LD Enclosed and XD models)

Larger Hose Capacity with Smaller Profile

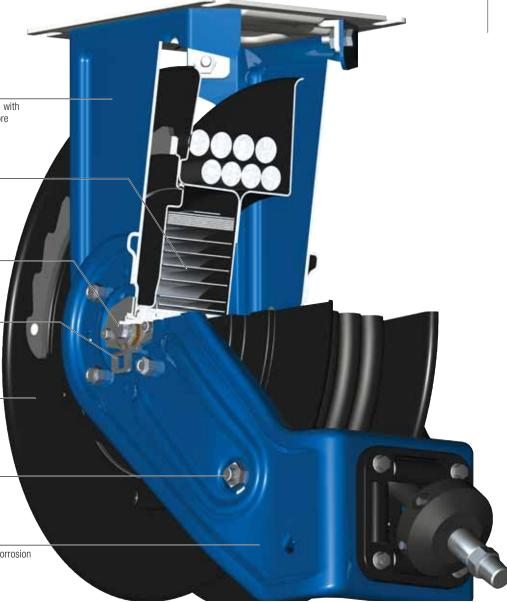
Compact pedestal and spool fits into tight spaces and can accommodate 35-65 foot (10-20 meters) hose capacity for a wide variety of applications

Improved Latch Design


No more frustrating lock-out at full hose extension

Durable Finish in More Colors

Baked-on enamel finish protects reel from corrosion for longer life—now available in six colors



XD model shown





Additional five colors available. Consult factory for lead times.



Three New Families of Hose Reels

LD Series



Entry level enclosed hose reels designed for light-duty applications

- · Easy, Quick Installation
- Flexible Mounting Options
- Indoor Use

Markets

- Small Maintenance Shops
- Tire/Muffler Shops
- Small Fast Lubes
- Independent Repair Facilities
- Industrial Manufacturing Facilities

SD Series



Professional level hose reels designed for frequent, everyday use in a wide variety of applications

Single Pedestal Frame

Frequency of use

Frame Strength

- Metal or Composite Spool
- Indoor and Moderate Outdoor Use
- Enclosure Available
- Compact Design Fits in Small Spaces
- Non-Sparking Ratchet

Markets

- · Car Dealerships
- Light/Medium-Duty Truck Dealers
- Fleet Maintenance
- Mining Maintenance
- Public Works Garages
- Construction Vehicle Maintenance
- Light-Utility Service

XD Series



High performance hose reels designed for heavy-duty jobs that require high-frequency use, extra strength and durability

- Dual Pedestal Frame
- Metal Spool

Frequency of use


Frame Strength

- Rugged, Indoor and Outdoor Use
- Narrow Footprint
- Sealed Springs
- In-Field Spring Adjustment
- Non-Sparking Ratchet
- Sealed Roller Bearings

Markets

- Heavy-Duty Truck Dealers
- Fleet Maintenance
- Mining Maintenance
- Public Works Garages
- Construction Vehicle Maintenance
- Heavy-Duty Mobile Service Trucks

BUILT
GRACO TOUGH



Frame Strength

Simple to Install-Mounts in Minutes!

Hose Reels

LD Enclosed

Features

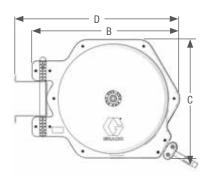
- Designed for light-duty applications
- · Enclosed for safety and protection, extends hose life
- Flexible mounting options—hang on wall or ceiling; bench, table or tank top-mount options available
- Full-flow swivel maximizes fluid flow with minimal pressure drop
- Easy spring tension adjustment—increase or decrease pressure spring tension while reel is pressurized

Enclosed hose reel comes with ceiling/wall mounting swivel bracket. Required inlet hose kit sold separately.

Dimensions

| LD SERIES | | | | | | | | |
|-----------|------------------|--|--|--|--|--|--|--|
| Α | 7.1 in (180 mm) | | | | | | | |
| В | 23.0 in (585 mm) | | | | | | | |
| С | 18.5 in (470 mm) | | | | | | | |
| D | 25.6 in (650 mm) | | | | | | | |





Ordering Information Technical Specifications

| Ordoning inion | mation | Tooliniour opcomoditions | | | | | | | |
|----------------------|------------------|--------------------------|---------------------|----------------|--|--------------------------|---|----------------------|--|
| APPLICATION | MODEL NUMBERS | PRESSURE Psi (bar) | HOSE ID x Length | | CONNECTION SIZE Inlet bspt(m) x Outlet bspt(m) | | | WEIGHT | |
| Air Only | HEL13D | 250 (17.2) | 6 mm x 11 m | 1/4 in x 35 ft | 1/2 in x 1/4 in | 14–140 °F (-10–60 °C) | Aluminum, Buna-N, Rubber, PVC | 9 kg (19.8 lb) | |
| Air Only | HEL15D | 250 (17.2) | 6 mm x 15 m | 1/4 in x 50 ft | 1/2 X 1/4 | | | 9.5 kg (21 lb) | |
| | HEL23D | 250 (17.2) | 10 mm x 11 m | 3/8 in x 35 ft | 1/2 in x 3/8 in | | | 10.4 kg (23 lb) | |
| Air/Water | HEL25D | 250 (17.2) | 10 mm x 15 m | 3/8 in x 50 ft | 1/2 in x 3/8 in | | Aluminum, Buna-N, Rubber | 11 kg (24.25 lb) | |
| All/Water | HEL33D | 250 (17.2) | 12 mm x 11 m | 1/2 in x 35 ft | 1/2 in x 1/2 in | | | 10.5 kg (23.1 lb) | |
| | HEL34D | 250 (17.2) | 12 mm x 14 m | 1/2 in x 45 ft | 1/2 in x 1/2 in | 0–140 °F (-17–60 °C) | | 11 kg (24.25 lb) | |
| Petroleum– and | HEM23D | 1800 (124) | 10 mm x 11 m | 3/8 in x 35 ft | 1/2 in x 3/8 in | | | 11.4 kg (25.1 lb) | |
| Synthetic-based Oils | HEM33D | 1800 (124) | 12 mm x 11 m | 1/2 in x 35 ft | 1/2 in x 1/2 in | | Carbon Steel, Buna-N, Rubber, UHMWPE | 14 kg (38.8 lb) | |
| Grease | HEH13D | 5000 (345) | 6 mm x 11 m | 1/4 in x 35 ft | 3/8 in x 1/4 in | | | 13.2 kg (29.1 lb) | |

Instruction Manual = 313938

LD Enclosed Hose Reel Packages

| PACKAGE NUMBER | | LD ENCLOSED REEL | HOSE INLET KIT | VALVE/METER | | |
|----------------|---------------|------------------|----------------|---|--|--|
| 2 | 24D197 | HEM33D | 24C538 | 256215, LDM5 Rigid with trigger guard | | |
| - 2 | 24D198 HEM33D | | 24C538 | 255751, LDM5 Flex without trigger guard | | |
| 2 | 24D199 HEM33D | | 24C538 | 256216, LDP5 Rigid with trigger guard | | |
| 2 | 24D200 | HEM33D | 24C538 | 255277, LDP5 Flex without trigger guard | | |

Professional Performance at an Entry-Level Price



SD Composite Spool

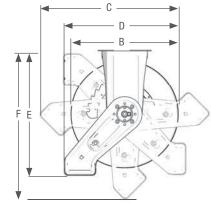
Features

- Designed for standard-duty applications such as small service garages and repair shops
- Structurally reinforced frame doesn't flex when handling hose
- Guide arm position easily changes for mounting on bench, ceiling or wall
- · Enamel finish protects the reel from the environment
- Lightweight composite spool made from high strength resins resists dents and corrosion
- · Compact design easily fits inside tool bench or cabinet
- Enclosure kits available-ideal when appearance and protection is important
- Available in six colors. Metallic blue is standard.

Dimensions

| LD S | LD SERIES | | | | | | | |
|------|------------------|--|--|--|--|--|--|--|
| Α | 7.0 in (177 mm) | | | | | | | |
| В | 18.1 in (460 mm) | | | | | | | |
| С | 23.4 in (594 mm) | | | | | | | |
| D | 19.2 in (488 mm) | | | | | | | |
| Е | 21.8 in (554 mm) | | | | | | | |
| F | 25.2 in (640 mm) | | | | | | | |
| | | | | | | | | |





Ordering Information

Single pedestal with composite

spool. Inlet Hose Kit sold separately.

Technical Specifications

| | APPLICATION | | MODEL NUMBERS BY COLOR | | | | | | HOSE | | CONNECTION SIZE | |
|--|-------------|--------|------------------------|--------|--------|--------------|--------|-------------|----------|------------------|------------------|------------|
| APPLICATIO | | | White | Red | Black | Dark Blue | Yellow | Psi (bar) | ID in | Length ft (m) | Inlet npsm(m) | Outlet |
| Air, Water, Anti-freeze, | | HRL56B | HRL56A | HRL56C | HRL56D | HRL56E | HRL56F | 300 (20.7) | 3/8 | 65 (20) | 1/2 | 3/8 npt(m) |
| Windshield Washer Fluid | SIZE 20 | HRL65B | HRL65A | HRL65C | HRL65D | HRL65E | HRL65F | | 1/2 | 50 (15) | | 1/2 npt(m) |
| Petroleum- and Synthetic- based Oils | | HRM65B | HRM65A | HRM65C | HRM65D | HRM65E | HRM65F | 2,000 (138) | 1/2 | 50 (15) | 1/2 | 1/2 npt(m) |
| Grease | | HRH55B | HRH55A | HRH55C | HRH55D | HRH55E | HRH55F | 4,000 (276) | 3/8 | 50 (15) | 3/8 | 1/4 npt(m) |

Maximum dry weight with hose: 44 lbs (20 kg)

Operating Temp: Air, Water, Anti-Freeze, Windshield Washer Fluid and Oil = -20-190 °F (-28-87 °C), Grease = -40-200 °F (-40-93 °C)

 $\textbf{Wetted parts-bare hose reel only:} \ \textbf{zinc plated steel}, an \textbf{odized aluminum}, \textbf{nitrile rubber}.$

Instruction Manual = 313431

SD Hose Reel Packages with Enclosure Kit

| ob 11000 110011 donagoo mai Enolocato 14t | | | | | | | | | | | |
|---|-----------|----------------|-----------------|----------------|--|--|--|--|--|--|--|
| SD PACKAGES | HOSE REEL | HOSE INLET KIT | WHITE ENCLOSURE | DISPENSE VALVE | | | | | | | |
| 24B812 | HRL56B | 218549 | 24A218 | - | | | | | | | |
| 24B813 | HRL56B | 218549 | 24A218 | 218545 | | | | | | | |
| 24B814 | HRL56B | 218549 | 24A218 | 180685/150287 | | | | | | | |
| 24B815 | HRM65B | 218549 | 24A218 | _ | | | | | | | |
| 24B816 | HRH55B | 218550 | 24A218 | _ | | | | | | | |

Everyday Workhorse-Metal Spool for Extra Durability



<u>SD Steel Spool</u>

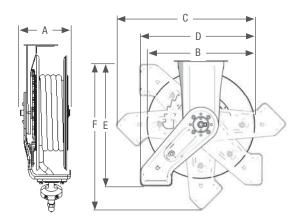
Features

- Designed for daily use applications such as dealerships, fleet service and maintenance facilities
- Structurally engineered frame made from high strength steel won't bend or flex
- Long-lasting spring provides constant spring torque through the entire range of motion
- Flexible positioning of guide arm for mounting on bench or ceiling, wall or utility truck
- Steel spool for demanding applications
- Open swivel ports ensure high fluid flow with minimal pressure loss
- Enclosure kits available-ideal when appearance and protection is important
- Available in six colors. Metallic blue is standard.

Dimensions

| SD SERIES SIZE 10 | | | | | | | |
|-------------------|------------------|--|--|--|--|--|--|
| Α | 7.0 in (177 mm) | | | | | | |
| В | 16.2 in (412 mm) | | | | | | |
| С | 21.0 in (533 mm) | | | | | | |
| D | 17.1 in (435 mm) | | | | | | |
| Е | 19.5 in (495 mm) | | | | | | |
| F | 22.5 in (571 mm) | | | | | | |

| SD SERIES SIZE 20 | | | | | | | | |
|--------------------|------------------|--|--|--|--|--|--|--|
| Α | 7.0 in (177 mm) | | | | | | | |
| В | 18.1 in (460 mm) | | | | | | | |
| С | 23.4 in (594 mm) | | | | | | | |
| D | 19.2 in (488 mm) | | | | | | | |
| Е | 21.8 in (554 mm) | | | | | | | |
| F 25.2 in (640 mm) | | | | | | | | |
| | | | | | | | | |



SD Series

| Ordering Information | Technical Specifications |
|----------------------|---------------------------------|
|----------------------|---------------------------------|

| APPLICATION | | | MODEL NUMBERS BY COLOR | | | | | | HOSE | | CONNECTION SIZE | |
|------------------------------|--------|------------------|------------------------|---------|---------|-----------|---------|---------------|----------|------------------|------------------|--------------|
| | | Metallic Blue | White | Red | Black | Dark Blue | Yellow | Psi (bar) | ID in | Length ft (m) | Inlet in | Outlet in |
| | 10 | HPL23B | HPL23A | HPL23C | HPL23D | HPL23E | HPL23F | | 3/8 | 35 (11) | | 2/9 nnt(m) |
| Air, Water, | SIZE 1 | HPL25B | HPL25A | HPL25C | HPL25D | HPL25E | HPL25F | | 3/0 | 50 (15) | | 3/8 npt(m) |
| Anti-freeze, Windshield | S | HPL33B | HPL33A | HPL33C | HPL33D | HPL33E | HPL33F | 300 (20.7) | 1/2 | 35 (11) | ilihaili(ili) —— | 1/2 npt(m) |
| Washer Fluid | 20 | HPL56B | HPL56A | HPL56C | HPL56D | HPL56E | HPL56F | | 3/8 | 65 (20) | | 3/8 npt(m) |
| | SIZE | HPL65B | HPL65A | HPL65C | HPL65D | HPL65E | HPL65F | | 1/2 | 50 (15) | | 1/2 npt(m) |
| | 10 | HPM33B | HPM33A | HPM33C | HPM33D | HPM33E | HPM33F | - 2,000 (138) | | 35 (11) | 1/2 npsm(m) | 1/2 npt(m) |
| Petroleum– and Synthetic– | SIZE | HPM3BB* | HPM3BA* | HPM3BC* | HPM3BD* | HPM3BE* | HPM3BF* | | 1/2 | | | 1/2 npsm(f) |
| based Oils | 20 | HPM65B | HPM65A | HPM65C | HPM65D | HPM65E | HPM65F | | 1/2 | | | 1/2 npt(m) |
| | SIZE | HPM6DB* | HPM6DA* | HPM6DC* | HPM6DD* | HPM6DE* | HPM6DF* | | | | | 1/2 npsm(f) |
| | 10 | HPH15B | HPH15A | HPH15C | HPH15D | HPH15E | HPH15F | 5,000 (345) | 1/4 | 50 (15) | | 1/4 nnt(m) |
| | SIZE 1 | HPH23B | HPH23A | HPH23C | HPH23D | HPH23E | HPH23F | 4,000 (276) | | 35 (11) | | 1/4 npt(m) |
| Grease | S | HPH1DB* | HPH1DA* | HPH1DC* | HPH1DD* | HPH1DE* | HPH1DF* | 5,000 (345) | | 33 (11) | 3/8 | 3/8 npt(f) |
| | E 20 | HPH55B | HPH55A | HPH55C | HPH55D | HPH55E | HPH55F | 4,000 (276) | 3/8 | 50 (15) | npsm(m) | 1/4 npt(m) |
| | SIZE | HPH5DB* | HPH5DA* | HPH5DC* | HPH5DD* | HPH5DE* | HPH5DF* | 5,000 (345) | | 30 (13) | | 3/8 npt(f) |

^{*} Bare Reel-hose sold separately

Maximum dry weight weight with hose: SD10 = 47 lbs (21 kg), SD20 = 52 lbs (23.6 kg)

Wetted parts-bare hose reel only: zinc plated steel, steel, nitrile rubber

Operating temperature for air, water, windshield washer fluid and oil = -20-190 °F (-28-87 °C) Operating temperature for grease = -40-200 °F (-40-93 °C) Instruction Manual = 313431

SD Hose Reel Packages with Enclosure Kit

| SD Packages | Hose Reel | Hose Inlet Kit | White Enclosure | Dispense Valve/Meter | Fitting |
|-------------|-----------|----------------|-----------------|----------------------|---------|
| 24D989 | HPL23B | 218549 | 24A217 | _ | _ |
| 24D990 | HPL25B | 218549 | 24A217 | _ | _ |
| 24D991 | HPL33B | 218549 | 24A217 | _ | _ |
| 24D992 | HPL23B | 218549 | 24A217 | 218545 | _ |
| 24D993 | HPL23B | 218549 | 24A217 | 180685 | 150287 |
| 24D994 | HPL33B | 218549 | 24A217 | 180685 | 159842 |
| 24D995 | НРМ33В | 218549 | 24A217 | _ | _ |
| 24D996 | НРМ33В | 218549 | 24A217 | 255350 | - |
| 24D997 | НРМ33В | 218549 | 24A217 | 255348 | _ |

SD Hose Reel Packages

| | • | | | | |
|-------------|-----------|----------------|-----------|----------------------|---------|
| SD Packages | Hose Reel | Hose Inlet Kit | Enclosure | Dispense Valve/Meter | Fitting |
| 24D998 | HPL23B | 218549 | _ | 218545 | _ |
| 24D999 | HPL23B | 218549 | _ | 180685 | 150287 |
| 24E001 | НРМ33В | 218549 | _ | 255350 | _ |
| 24E002 | HPM33B | 218549 | _ | 255348 | _ |

Extreme Performer in Three Sizes

Hose Reels

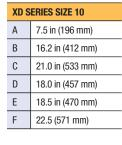
XD Series



XD Series Features

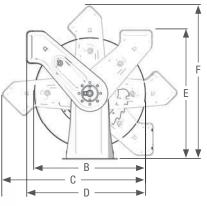
- Designed for robust/heavy-duty applications such as mobile lube trucks or large equipment service, yet with a narrow footprint to fit more reels into small spaces
- Dual pedestal frame provides increased strength for extreme-duty applications
- · Long lasting spring is sealed for protection against the weather
- Durable steel spool rides on sealed roller bearings to ensure trouble-free performance
- Available in four colors. Metallic blue is standard.
- Available with arms removed for bulkhead mounting*
- * Contact your local distributor for more information

Dimensions



| XD SERIES SIZE 20 | | | | | | |
|-------------------|------------------|--|--|--|--|--|
| Α | 7.5 in (196 mm) | | | | | |
| В | 18.1 in (460 mm) | | | | | |
| С | 23.4 in (594 mm) | | | | | |
| D | 20.0 in (508 mm) | | | | | |
| Е | 21.0 in (533 mm) | | | | | |
| F | 25.2 in (640 mm) | | | | | |




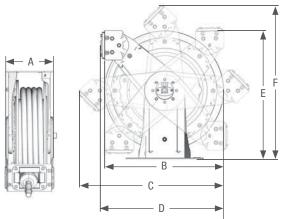


Size 30

NEW

Size 20





XD Series

Ordering Information

Technical Specifications

| Ordering information | | | rechinical Specifications | | | | | | | | |
|-----------------------------|-------------|---------|---------------------------|------------|-------------|-------------|----------|------------------|-----------------|--------------|----------------------------|
| A DDI IOATION | | P. | ART NUMBE | RS BY COLO | R | PRESSURE | Н | OSE | CONNECTION SIZE | | OPERATING |
| APPLICATION | APPLICATION | | White | Yellow | Desert Sand | Psi (bar) | ID in | Length ft (m) | Inlet in | Outlet in | TEMP. |
| | SIZE 10 | HSL25B | HSL25A | HSL25F | HSL25G | 300 (20.7) | 3/8 | 50 (15) | | 3/8 npt(m) | -20–190 °F (-28–87 °C) |
| | SIZE | HSL33B | HSL33A | HSL33F | HSL33G | 300 (20.7) | 1/2 | 35 (11) | 1/2 npsm(m) | 1/2 npt(m) | |
| Air, Water, Anti-freeze, | SIZE 20 | HSL56B | HSL56A | HSL56F | HSL56G | 300 (20.7) | 3/8 | 65 (20) | | 3/8 npt(m) | |
| Windshield Washer Fluid | SIZE | HSL65B | HSL65A | HSL65F | HSL65G | 300 (20.7) | 1/2 | 50 (15) | | 1/2 npt(m) | |
| | SIZE 30 | HSLC8B | HSLC8A | HSLC8F | HSLC8G | 300 (20.7) | 1/2 | 75 (23) | | 1/2 Hpt(III) | -40–180 °F |
| | SIZE | HSLD5B | HSLD5A | HSLD5F | HSLD5G | 300 (20.7) | 3/4 | 50 (15) | 3/4 npsm(m) | 3/4 npt(m) | (-40-82 °C) |
| | SIZE 10 | HSM33B | HSM33A | HSM33F | HSM33G | 2,000 (138) | 1/2 | 35 (11) | | 1/2 npt(m) | |
| | SIZE | HSM3BB* | HSM3BA* | HSM3BF* | HSM3BG | 2,000 (138) | 1/2 | 35 (11) | | 1/2 npt(f) | -20–190 °F (-28–87 °C) |
| | SIZE 20 | HSM65B | HSM65A | HSM65F | HSM65G | 2,000 (138) | 1/2 | 50 (15) | 1/2 npsm(m) | 1/2 npt(m) | |
| Petroleum– and | SIZI | HSM6DB* | HSM6DA* | HSM6DF* | HSM6DG | 2,000 (138) | 1/2 | 50 (15) | | 1/2 npt(f) | |
| Synthetic-based Oils | SIZE 30** | HSMC8B | HSMC8A | HSMC8F | HSMC8G | 1,500 (103) | 1/2 | 75 (23) | 3/4 npsm(m) | 1/2 npt(m) | -40–180 °F (-40–82 °C) |
| | | HSMCFB* | HSMCFA* | HSMCFF* | HSMCFG* | 2,000 (138) | 1/2 | 75 (23) | | 1/2 npsm(f) | |
| | | HSMD5B | HSMD5A | HSMD5F | HSMD5G | 1,250 (86) | 3/4 | 50 (15) | | 3/4 npt(m) | |
| | | HSMDDB* | HSMDDA* | HSMDDF* | HSMDDG* | 2,000 (138) | 3/4 | 30 (13) | | 3/4 npsm(f) | |
| | SIZE 10 | HSH15B | HSH15A | HSH15F | HSH15G | 5,000 (345) | 1/4 | 50 (15) | | 1/4 npt(m) | -40-200 °F (-40°-93 °C) |
| | SIZI | HSH1DB* | HSH1DA* | HSH1DF* | HSH1DG* | 5,000 (345) | | 35 (11) | 2/9 nnem(m) | 3/8 npt(f) | |
| Grease | SIZE 20 | HSH55B | HSH55A | HSH55F | HSH55G | 4,000 (276) | 3/8 | | 3/8 npsm(m) | 1/4 npt(m) | |
| uicase | SIZI | HSH5DB* | HSH5DA* | HSH5DF* | HSH5DG* | 5,000 (345) | | 50 (15) | | 3/8 npsm(f)) | |
| | SIZE 30** | HSHC5B | HSHC5A | HSHC5F | HSHC5G | 5,000 (345) | 1/2 | 50 (15) | 1/2 npsm(m) | 1/2 npt(m) | -40–180 °F |
| | SIZE | HSHCDB* | HSHCDA* | HSHCDF* | HSHCDG* | 5,000 (345) | 1/2 | | 1/2 Hp3HI(HI) | 1/2 npsm(f) | (-40-82 °C) |
| Pressure Wash | SIZE 30 | HSPB8B | HSPB8A | HSPB8F | HSPB8G | 4,000 (276) | 3/8 | 75 (23) | 1/2 npsm(m) | 3/8 npt(m) | -20–225 °F |
| | SIZI | HSHFFB* | HSHFFA* | HSHFFF* | HSHFFG* | 4,000 (276) | 3/0 | 13 (23) | 1/2 HpsHI(III) | 3/8 npsm(f) | (-28–107 °C) |
| Fuel/Evacuation | SIZE 30 | HSLE3B | HSLE3A | HSLE3F | HSLE3G | 125 (8.6) | 1 | 30 (9) | 3/4 npsm(m) | 1 npt(m) | -40–120 °F (-40–49 °C) |

Maximum dry weight with hose: XD10 = 54 lbs (24.5 kg), XD20 = 59 lbs (27 kg), XD30 = 98 lbs (44.5 kg) Wetted parts—Bare hose reel only: zinc plated steel, anodized aluminum, nitrile rubber Instruction Manuals: XD10 and XD20: 313431, XD30: 3A0138

^{*} Bare reel-hose sold separately

^{**} Maximum installed height is 7 feet (2.13 meters).

SD and **XD** Hose Reel Accessories











Ball Stop Kit



Reel Enclosures

- Designed for enclosing SD single pedestal reels
- Enclosures provide protection to extend the life of hoses and bearings

| ENCLOSURE KITS | PART NUMBERS BY COLOR | | | | | | | |
|----------------------|-----------------------|---------------|--------|--------|-----------|--------|--|--|
| FOR ONE REEL | White* | Metallic Blue | Red | Black | Dark Blue | Yellow | | |
| Size 10 Enclosure | 24A217 | 24A940 | 24A941 | 24A942 | 24A943 | 24A944 | | |
| Size 20 Enclosure | 24A218 | 24A945 | 24A946 | 24A947 | 24A948 | 24A949 | | |
| Size 10 End Caps (2) | - | - | - | 24A950 | - | - | | |
| Size 20 End Caps (2) | - | - | - | 24A951 | - | - | | |

^{*} White enclosures available for immediate shipment. Consult factory for lead-time for other colors.

Mounting Channels

Enclosure mounting channels accommodate one, two, three, four, five or six reels (includes all parts needed to mount hose reels to walls or ceilings)

| DESCRIPTION | MOUNTING CHANNEL | | | | | | |
|----------------|------------------|---------|---------|---------|---------|---------|--|
| | 1 Reel | 2 Reels | 3 Reels | 4 Reels | 5 Reels | 6 Reels | |
| SD10/SD20 Open | 24A934 | 24A935 | 24A936 | 24A937 | 24A938 | 24A939 | |
| XD10/XD20 Open | 24A219 | 24A220 | 24A221 | _ | _ | 24A222 | |
| SD Enclosed | 203521 | 203522 | 203523 | 203524 | 203525 | 203526 | |

Retrofit Adapter Kits

| 24A224 | Includes all parts to mount hose reel to existing 500 series mounting pattern |
|--------|---|
| 24C100 | Includes all parts to convert SD10 hose reels to fit existing 250 series enclosures |

Mounting Bracket

| 204741 | Secures mounting channel to I-beam without drilling. Two brackets are |
|--------|---|
| 204741 | required for 1-3 hose reels; three brackets for 4-6 hose reels. |

Ball Stop Kits

| PART NUMBER | TYPICAL HOSE ID | | | |
|-------------|--|--|--|--|
| 222225* | For 1/4 in (6.4 mm) i.d. hose | | | |
| 218340* | For 1/4-3/8 in (6.4-9.5 mm) i.d. hose | | | |
| 218341* | For 3/8-1/2 in (9.5-12.7 mm) i.d. hose | | | |
| 237873 | For 3/4 in (19 mm) i.d. hose | | | |
| 237874 | For 1 in (25 mm) i.d. hose | | | |
| 24D132 | For 3/8 in (9.5 mm) o.d. hose | | | |
| 24D133 | For 1/2 in (12.7 mm) o.d. hose | | | |

^{*}Not for use with XD30 reels

Hose Inlet Kits

| FOR SD AND XD REELS | | | | | | | | |
|---------------------|----------------------|-----------------------|----------------------|-------------------|---------------|--|--|--|
| PART NUMBER | DESCRIPTION | PRESSURE psi (bar) | HOSE I.D. in (mm) | LENGTH in (mm) | HOSE INLET | | | |
| 218549 | Low /medium pressure | 2000 (137) | 1/2 (12) | 24 (610) | npt(m) | | | |
| 218550 | High pressure | 4000 (276) | 3/8 (10) | 24 (610) | npt(m) | | | |
| 222417 | High pressure | 5000 (345) | 1/4 (6) | 24 (610) | npt(m) | | | |

LD Enclosed Hose Reel Accessories



Tote, Bench or Wall Mount Post 24C772



Mounting Brackets

Includes all parts to mount reel on wall or ceiling; bench, table or tank top-mount

| PART NUMBER | MOUNTING OPTIONS |
|-------------|--------------------------------|
| 24C772 | Tote, Bench or Wall Mount Post |
| 24E506 | Fixed Installation Kit |









Ceiling/Wall Swivel Mount (standard)

Ceiling/Wall Stationary Mount (optional)

Tote, Bench or Wall Mount Post (optional)

Hose Inlet Kits for LD Enclosed Hose Reel

| | PART NUMBER | HOSE INLET DESCRIPTION | FITS REEL | PRESSURE PSI (BAR) | HOSE ID in (mm) | LENGTH in (mm) | HOSE INLET in | HOSE OUTLET in |
|---------------------|----------------|---------------------------|-----------|-----------------------|--------------------|-------------------|---------------|----------------|
| | 040407 | 4. | HEL13D | 250 (17.2) | 1/4 (6) | | 1/4 bspt(m) | 1/4 bspt(m) |
| SNO. | 24C437 | Air | HEL15D | 250 (17.2) | 1/4 (6) | | | |
| FOR BSP CONNECTIONS | | | HEL23D | 250 (17.2) | 1/2 (12) | | 1/2 bspt(m) | 3/8 bspt(m) |
| NNO | 24C438 | Air/ water | HEL25D | 250 (17.2) | 1/2 (12) | | 1/2 bspt(m) | 3/8 bspt(m) |
| SP C | 240430 | All/ Water | HEL33D | 250 (17.2) | 1/2 (12) | | 1/2 bspt(m) | 1/2 bspt(m) |
| A B | | | HEL34D | 250 (17.2) | 1/2 (12) | | 1/2 bspt(m) | 1/2 bspt(m) |
| 9 | 24C440 | Oil | HEM23D | 1,800 (124) | 1/2 (12) | 36 in (915) | 1/2 bspt(m) | 3/8 bspt(m) |
| | | | HEM33D | 1,800 (124) | 1/2 (12) | | 1/2 bspt(m) | 1/2 bspt(m) |
| | 24C442 | Grease | HEH13D | 5,000 (345) | 1/4 (6) | | 1/4 bspt(m) | 1/4 bspt (m) |
| | 24C443 | Air | HEL13D | 250 (17.2) | 1/4 (6) | | 1/4 npt(m)* | 1/4 npt(m)* |
| | | | HEL15D | 250 (17.2) | | | 1/4 npt(m)* | 1/4 npt(m)* |
| SNO | 24C444 | | HEL23D | 250 (17.2) | 1/2 (12) | | 1/2 npt(m)* | 3/8 npt(m)* |
| | 240444 | | HEL25D | 250 (17.2) | 1/2 (12) | | 1/2 npt(m)* | 3/8 npt(m)* |
| NNO | 24C445 | - Air/water | HEL33D | 250 (17.2) | 1/2 (12) | | 1/2 bspt(m) | 1/2 bspt(m) |
| PTC | 240445 | | HEL34D | 250 (17.2) | 1/2 (12) | | 1/2 bspt(m) | 1/2 bspt(m) |
| FOR NPT CONNECTIONS | 24C537 | Oil | HEM23D | 1,800 (124) | 1/2 (12) | | 1/2 npt(m)* | 1/2 npt(m)* |
| ш. | 24C538 | Oll | HEM33D | 1,800 (124) | 1/2 (12) | | 1/2 npt(m)* | 1/2 npt(m)* |
| | 24C539 | Grease | HEH13D | 5,000 (345) | 1/4 (6) | | 1/4 npt(m)* | 1/4 npt(m)* |

^{*} NPT hose connection when using BSP to NPT adapter (included)



ABOUT GRACO

PROVEN QUALITY. LEADING TECHNOLOGY.

Founded in 1926, Graco is a world leader in fluid handling systems and components. Graco products move, measure, control, dispense and apply a wide range of fluids and viscous materials used in vehicle lubrication, commercial and industrial settings.

The company's success is based on its unwavering commitment to technical excellence, world-class manufacturing and unparalleled customer service. Working closely with qualified distributors, Graco offers systems, products and technology that set the quality standard in a wide range of fluid handling solutions. Graco provides equipment for spray finishing, protective coating, paint circulation, lubrication, and dispensing sealants and adhesives, along with power application equipment for the contractor industry. Graco's ongoing investment in fluid management and control will continue to provide innovative solutions to a diverse global market.

GRACO LOCATIONS

MAILING ADDRESS

P.O. Box 1441 Minneapolis, MN 55440-1441 Tel: 612-623-6000 Fax: 612-623-6777

AMERICAS

MINNESOTA

Worldwide Headquarters Graco Inc. 88-11th Avenue N.E. Minneapolis, MN 55413

EUROPE

BELGIUM

European Headquarters Graco N.V. Industrieterrein-Oude Bunders Slakweidestraat 31 3630 Maasmechelen, Belgium Tel: 32 89 770 700

Tel: 32 89 770 700 Fax: 32 89 770 777

ASIA PACIFIC

AUSTRALIA

Graco Australia Pty Ltd. Suite 17, 2 Enterprise Drive Bundoora, Victoria 3083 Australia Tel: 61 3 9467 8558

Tel: 61 3 9467 8558 Fax: 61 <u>3 9467 8559</u>

CHINA

Graco Hong Kong Ltd.
Shanghai Representative Office
Room 118 1st Floor
No.2 Xin Yuan Building
No.509 Cao Bao Road
Shanghai, 200233
The People's Republic of China
Tel: 86 21 649 50088

Fax: 86 21 649 50077

INDIA

Graco Hong Kong Ltd. India Liaison Office Room 432, Augusta Point Regus Business Centre 53 Golf Course Road Gurgaon, Haryana India 122001 Tel: 91 124 435 4208

Fax: 91 124 435 4001

JAPAN

Graco K.K. 1-27-12 Hayabuchi Tsuzuki-ku Yokohama City, Japan 2240025 Tel: 81 45 593 7300 Fax: 81 45 593 7301

KOREA

Graco Korea Inc.
Shinhan Bank Building
4th Floor #1599
Gwanyang-Dong, Dongan-Ku,
Anyang-si, Korea 431-060
Tel: 82 31 476 9400
Fax: 82 31 476 9801

SALES/ DISTRIBUTION/ SERVICE

Call today for product information or to request a demonstration.

877-84GRACO (1-877-844-7226) or visit us at www.graco.com.

Graco Inc. is registered to I.S. EN ISO 9001

North America Customer Service 800-533-9655 Fax 800-533-9656